

Full Automatic Colony Pick-in Machine
Pick-in Moster Pn-2s

# Compact Colony Picker Pick-in Master PM-2s

# **Improved Accuracy**

**Improved Sterilization** 

**Silent Operation** 



### **Upgraded Colony Picker Now on Sale**

Over the past 5 years, Microtec Co., Ltd. delivered the colony picker to a number of government and corporate research laboratories in the medical and molecular biology fields, and it received credit for its highly useful functions. In 2006, we made major upgrades to the functions of the PM-1s model, and began sales of the PM-2s model. The PM-2s is a bench-top colony picker, which handles single dish/plates at a time; a model added to our PM-1 colony picker series from 2004.


#### **Improved Picking Accuracy**

Picking accuracy has been greatly improved in the recent upgrade. Firstly, the XYZ axis motors have been changed to those of high precision models, resulting in the improved accuracy of picking the center of each colony. This enhancement, combined with the existing high-resolution 6 million color CCD, has dramatically improved picking capability.




#### **Improved Sterilization Process**


The existing triplicate sterilization process, ethanol brush tank, ethanol rinsing tank, and heat sterilization container have been improved. The brushing process has been improved by adopting a new method of wiping a needle tip by scraping it with dedicated sponges. The dedicated sponges efficiently wipe viscous agar sticking to the needle tip, thereby dramatically decreasing the risk of cross contamination. The combination of these sponges with Microtec proprietary Automatic Needle Change System (A.N.C.S) realizes an ultimate contamination-free environment.



Heat sterilization



Ethanol, rinsing, brushing tank



Automatic Needle Change System (A.N.C.S.)

#### **Silent and Compact Size**

In addition to changes to the motor, the frame structure has also been improved so as to strengthen the frame stiffness, as well as to reduce operation noise without compromising the existing compact size of its body. PM-2s, which was designed specifically to handle a small amount of samples, rather than a large number of samples with high throughput capability, is most suited for operation in mid-size laboratories, as well as multi-purpose applications in the initial stages of projects.

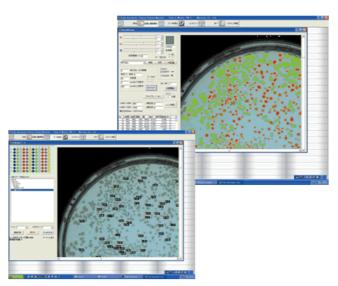
#### Bench-top Size Unit Saves Lab Space



#### **Sophisticated Software**

A series of sophisticated parameters in Microtec dedicated software are the results of our continued effort to improve by incorporating the large amount of feedback from our existing customers.

The software succeeds the advance software of the PM-2 series.

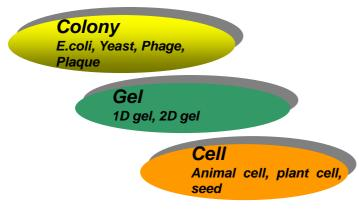


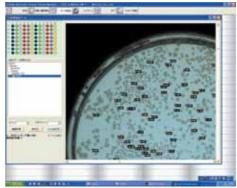


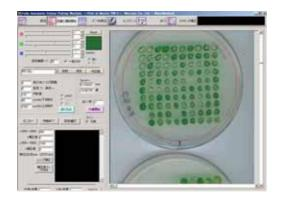


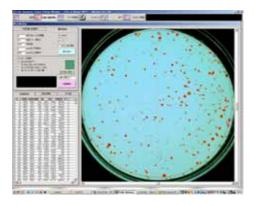
#### **Wide Range of Applications**

The PM-2 series corresponds not only to 10 to 5,000 colonies/day cultured colonies, such as E. coli or salmonella, but also to a variety of bacteria.









#### Customization

Microplate re-arrayer: Robot designed specifically to transfer colonies in between 96, 384, deep well plates. The unit performs complicated re-arraying tasks on Excel software without risk of human error



Microplate re-arrayer PM-2SR

Gel Picker: Automatically identifies 1D or 2D electrophoresis gel band spots, cuts the spot, and arrays in 96 well plates.



Gel Picker GM-1





### **Specifications**

PM-2s Cor		mpact desktop type that can be installed on the laboratory nch. Transfer processing from dish to microplate
Standard specification		
Image identification	Identification method	Imaging with color CCD (charge coupled device)
	Colony identification accuracy	6 million pixel RGB color CCD, pixel resolution: 0.06 mm/pixel
	Identification setting parameter	Set RGB extraction, distance to adjacent colonies, ratio of long to short ellipsis diameter, roundness, maximum number of pixels, minimum number of pixels, identification area, other (*1)
Drive	Drive type	Triaxial (2-phase stepping motor x 3) actuator type
	Positional accuracy	Actuator positioning accuracy ± 0.05 mm
	Minimum transfer colony size	Ø0.2 mm (actual size varies depending on conditions)
	Maximal processing speed	5 sec / pick (not including sterilization and washing)
	Operation set parameter	Set needle replacement, number of pickings, microplate transfer, needle pin washing, depth of needle pin insertion, other (*1)
Dish / plate	Dishes applicable to transfer source	Ø90 mm / Ø150 mm disposable dishes
	Plates applicable to transfer targets	(Shallow): 96-, 384-well; (deep): 96-well
	Picking movement	1 point / 1 Pick / operation
Needle pin	Material and specification	SUS304, PM-2s dedicated needle pin
	Replacement procedure and storage capacity	A.N.C.S. (Automatic Needle Change System) full automatic replacement, the dedicated needle pin tray may hold a maximum of 96 needles, allowing their automatic replacement
	Pin sterilization	3-Type combination sterilization (automatic supply ethanol brushing tank, automatic ethanol rinsing tank, high temperature (400°C) heating tank)
Control	Image analysis and integrated control	Use of a personal computer, OS: Windows XP
	Drive control	In-house drive board built into the main unit
Functions	Others	UV sterilization lamp (3 fluorescent lamps) (with automatic power off timer)
		Built-in ethanol supply pump  Low remaining ethanol supply warning, ditto discharge tank full sensor, ditto fluid leak warning sensor, front door opening sensor (with interlock function)
External dimensions	$(W) \times (D) \times (H)$	(W) 665 mm x (D) 535 mm x (H) 775 mm (does not include projections)
Weight of the main unit	Dry weight	75 kg (does not include the control computer)
Power supply	(Japanese specification)	100 V AC, 5 A (50/60 Hz) (does not include the control computer)
Accessories	Accessories for the main unit	Needle pin x 24, needle pin stocker x 1, ethanol supply pyrex glass bottle (1000 ml) x 1, ditto waste discharge pyrex glass bottle (1000 ml) x 1, instruction manual for the main unit (English) x 1
	Personal computer (*2)	Windows system x 1, TFT LCD monitor (17-inch SXGA) x 1, keyboard x 1, USB mouse x 1, RS-232C cable (2 m) x 1, USB cable (2 m) x 1 monitor cable x 1, power cable (for the main unit, personal computer monitor x 1 each) x 1, instruction manual (English) x 1

<sup>\*1</sup> Please inquire about the details of the software function.

## 000 «Диаэм»

Москва ул. Магаданская, д. 7, к. 3 ■ тел./факс: (495) 745-0508 ■ sales@dia-m.ru www.dia-m.ru

**С.-Петербург** +7 (812) 372-6040 spb@dia-m.ru

**Казань** +7(843) 210-2080 kazan@dia-m.ru **Новосибирск** +7(383) 328-0048 nsk@dia-m.ru

**Ростов-на-Дону** +7 (863) 303-5500 rnd@dia-m.ru **Воронеж** +7 (473) 232-4412 vrn@dia-m.ru

**Екатеринбург** +7 (912) 658-7606 ekb@dia-m.ru **Йошкар-Ола** +7 (927) 880-3676 nba@dia-m.ru

**Кемерово** +7 (923) 158-6753 kemerovo@dia-m.ruu Красноярск +7(923) 303-0152 krsk@dia-m.ru

**Армения** +7 (094) 01-0173 armenia@dia-m.ru



<sup>\*2</sup> The specifications of the used computer may vary over time.

<sup>&</sup>lt; Attention > For the purpose of technical improvements the above specifications may be changed without prior notice.